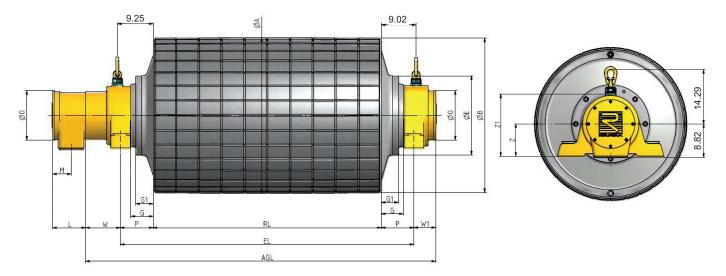


Motorized Pulley 1000HD, Ø 40.16 in. (1020 mm)



Motorized Pulley Dimensions

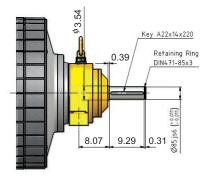
Туре	A ¹	B²	D ³	E	G	L	M	O	P	W	W1	W4
	in	in	in	in	in	in	in	in	in	in	in	in
1000HD	40.16	39.92	7.99	20.47	5.71	8.58	4.80	12.79	8.46	8.98	5.63	5.91

1 A dimension is outer diameter of lagged pulley shell at pulley centerline.

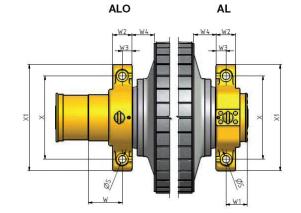
2 B dimension is outer diameter of lagged pulley shell at each end of shell.

3 D dimension is shaft diameter.

Standard External Brake Shaft Dimension



* All dimensions are in imperial units, except for brake shaft diameter, key, and retaining ring, which are metric.



Bracket Dimensions

Type*	s in	W2 in	W3 in	X in	X1 in	Z in	Z1 in
AL	1.97	5.12	2.56	22.05	28.23	8.46	16.22
ALO	1.97	5.12	2.56	22.05	28.23	8.46	16.22

* AL is drive side bracket and is locked against rotation.

ALO is non-drive side bracket and is free to rotate.